


Cordless Circular Saw DHS661/ DHS660 165 mm (6-1/2")





Compact and Lightweight








Predecessor Model 350mm

DHS661 / DHS660 **270mm**



Compact with Only 270 mm (10-5/8") Length for Better Maneuverability

Net weight with BL1815N

Optional dust nozzle

is attachable for connecting to vacuum cleaner.



Rear dust exhaust port





Work amount

Test material: SPF of 2 x 10 (38mm x 235mm) Bevel angle: 0° Battery: BL1850B (on a single full battery charge)

cuts

Blower function



Flat motor housing design

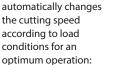
Increases stability when changing blades.



Bevel cuts up to 50 degrees

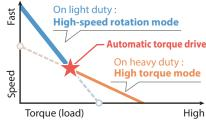


Automatic torque Drive Technology





- On light duty: high-speed rotation mode
- On heavy duty: high torque mode



Accessories Specialized EFFICUT blade



Part No. Size (mm) 165 x 1.4 x 20 x 25T B-63018 165 x 1.45 x 20 x 56T B-57364

Guide rail adapter set

Part No. 199232-5



Tool hanger

Part No. 199231-7







Auto-start Wireless System

(DHS661 only)

The wireless activation function enables clean and comfortable operation. By connecting a supported tool to the cleaner, you can run the cleaner automatically along with the switch operation of the tool.





Wireless unit is compatible with all supported tools

Bluetooth

AWS connects to power tool with Bluetooth

The Bluetooth® word mark and logos are registered trademarks owned by the Bluetooth SIG, Inc. and any use of such marks by Makita is under license. Other trademarks and trade names are those of their respective owners

Cordless Circular Saw

DHS661 / DHS660 165 mm (6-1/2")

Soft Start

Dust Collection

Built-in Job Light Carrying Case

Blade Diameter Hole Diameter Max Cutting Capacity

No Load Speed (RPM) Sound Pressure Level Sound Power Level Dimensions (L x W x H) Net weight

165 mm (6-1/2") 15.88 / 20 mm (5/8" / 13/16") 90°: 57 mm (2-1/4"), 45°: 41 mm (1-5/8")

50°: 37 mm (1-7/16") 5.000 Cutting Wood: 2.5 m/s² or less 93 dB(A)

270x186x250 mm(10-5/8"x7-3/8"x9-7/8") DHS661 : 2.9 - 3.2 kg (6.4 - 7.1 lbs.) DHS660 : 2.9 - 3.2 kg (6.3 - 7.0 lbs.)

Standard Equipment: TCT Saw Blade, Hex Wrench, Rip Fence (Guide Rule), Dust Nozzle (country-specific), Battery, Charger

The weight may differ depending on the attachment(s), including the battery cartridge. The lightest and heaviest combination, according to EPTA-Procedure 01/2014, are shown in the table.

Items of standard equipment and specifications may vary by country or area.

Makita Singapore Pte Ltd

7, Changi South Street 3, Singapore 486348 Phone: +65-6546-8700 Fax: +65-6546-8711 Email: msgproductteam@makita.com.sg Website: www.makita.com.sg

Facebook: www.facebook.com/MakitaSG







DOWNLOAD LEAFLET